

6/2 WAY DIRECTIONAL VALVES KV

• NG 6, 10

- Up to 350 bar [5 076 PSI]
- Up to 60 L/min [15.8 GPM] for NG 6
- Up to 120 L/min [31.7 GPM] for NG 10
- Threaded connections to ISO 9974 (Metric), ISO 1179 (BSPP/Gas).

Operation

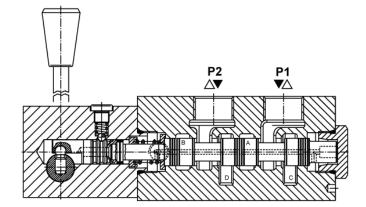
Directional valves type KV with direct mechanical operation by means of a lever control the direction of the hydraulic medium flow.

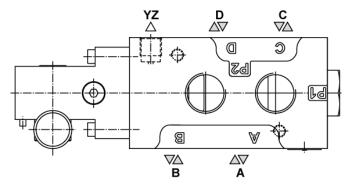
They are mostly used as link between two consumers and the basic directional valve, when we want to control both consumers alternately by means of one basic directional valve.

There are two types of operation:

1/ With control spool not held in the operating position (the control spool returns to position "a" on ceasing to apply force to the mechanism - type KV-./.-R).

2/ With control spool held (detent) in the operating position (the control spool remains in the operating position on ceasing to apply force to the control mechanism lever - type KV-../.-RA).



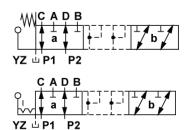




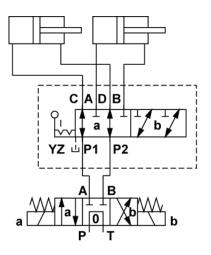
KV-6/2-6-R..., KV-6/2-10-R...

Hydraulic symbols

Spool types



Mounting example

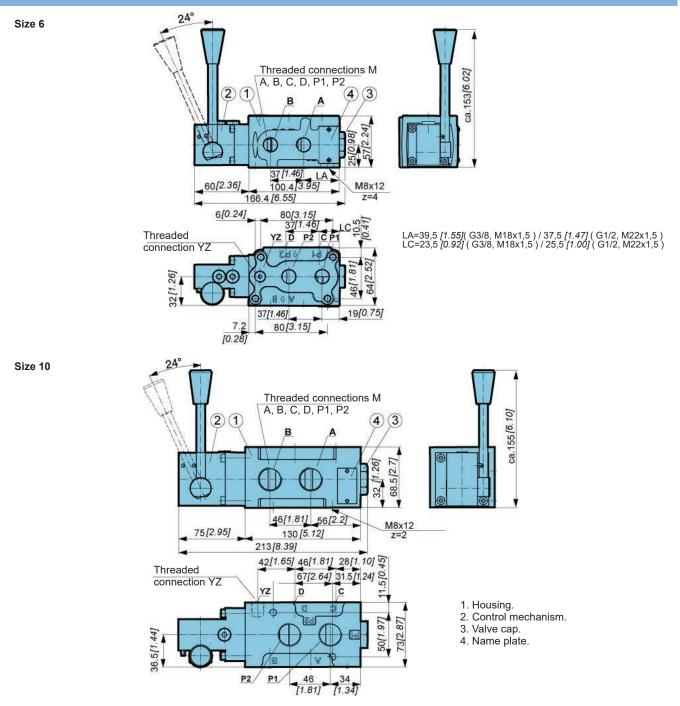




Features

Size			6	10
Flow rate		L/min [GPM]	60 [15.8]	120 [31.7]
Operating pressure	With YZ	bar <i>[PSI]</i>	350 [5 076]	
	Without YZ	bar <i>[PSI]</i>	160 [2 320]	
Viscosity range		mm ² /s <i>[SUS]</i>	15 to 380 [69.5 to 1 760]	
Oil temperature range		°C [°F]	-20 to +70 [-4 to 158]	
Filtration		NAS 1638	8	
Mass		Kg <i>[lb]</i>	2,4 [5.3]	5,3 [11.7]
Mounting position			Optional	

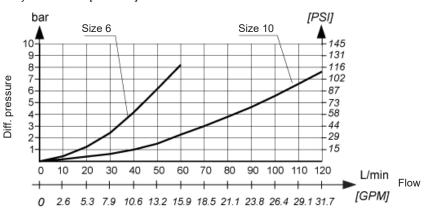
Dimensions





$\Delta P-Q$ Performance curves

Measured at 50°C [122°F] and viscosity of 32 mm²/s [148 SUS].



Model code

