

# 6/2 WAY DIRECTIONAL VALVE KV

- NG 6
- Up to 350 bar [5 076 PSI]
- Up to 50 L/min [13.2 GPM]
- Plug-in connector for solenoids to ISO 4400.
- Threaded connections to ISO 9974 (Metric), ISO 1179 (BSPP/Gas), ISO 11926 (UNF).
- Protection of solenoid IP 65 to EN 60529 / IEC 60529.
- Fulfil EMC (89/336/EEC).



KV-6/2-6-S50

### Operation

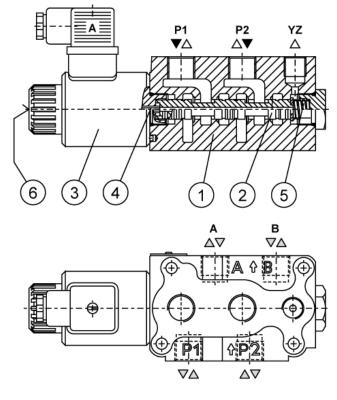
Directional valves type KV with direct solenoid operation control the direction of the hydraulic medium flow. They are mostly used as link between two consumers and the basic directional valve, when we want to control both consumers alternately by means of one basic directional valve.

The KV type directional valves consist of a housing (1), a control spool (2), a solenoid (3) and a return spring (5).

Change-over to the operating position is done by energizing the solenoid (3), whereby the solenoid plunger acts on the control spool (2) via the operating pin (4), thus clearing the corresponding flow ways and establishing respective links between the ports P1, A, B and P2.

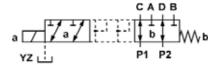
When the solenoid (3) is de-energized, the control spool (2) is returned to its neutral position by the return spring (5), thus establishing again the links between ports P1, C, D and P2.

The change-over can also be done manually by pressing the emergency manual override (6).

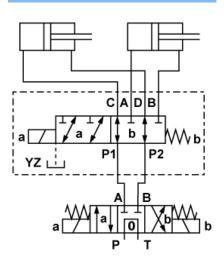


## **Hydraulic symbol**

Spool type



### **Mounting example**



10/09/20



#### **Features**

Hydraulic			
Size			6
Flow rate		L/min [GPM]	50 [13.2]
Operating pressure	With YZ	bar [PSI]	350 [5 076]
	Without YZ		250 [3 625]
Oil temperature range		°C [°F]	-20 to +70 [-4 to+158]
Viscosity range		mm <sup>2</sup> /s [SUS]	15 to 380 [3.24 to 82]
Mounting position			Optional
Mass		kg [lb]	2,5 [5.51]
Filtration		NAS 1638	8
Electrical			
Supply voltage		V	12, 24 DC
Power		W	31
Switching frequency		1/h	15 000

°C [°F]

°C [°F]

to +50 [to +122]

to +180 [to +356]

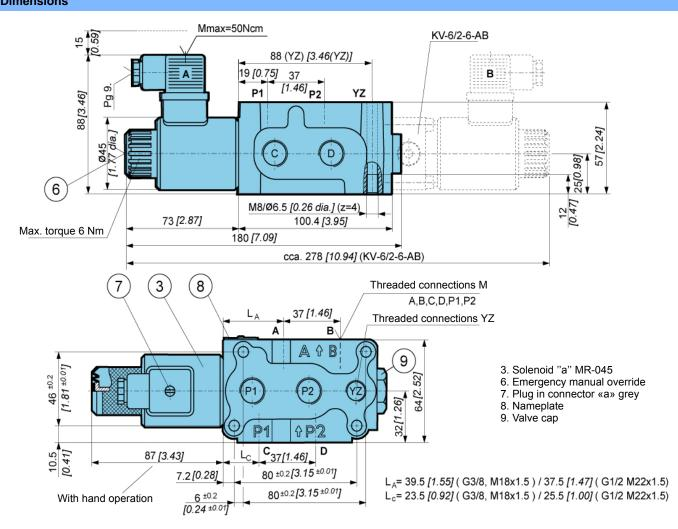
Continuous

# **Dimensions**

Ambiant temperature

Coil temperature

Duty cycle



166 10/09/20

S 5 0

Special requirements to be briefly specified

NBR seals for mineral oil HL, HLP to DIN 51524

FPM seals for HETG, HEES,

HEPG to VDMA 24568 and

Seal type

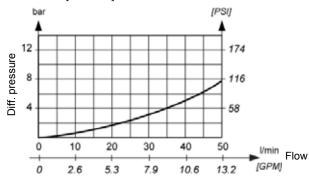
ISO 15380

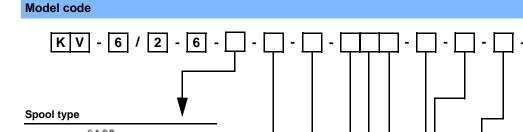
Drainage Without YZ

With YZ

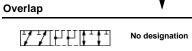
**△P-Q Performance curve** 

Measured at 40°C [104°F] and viscosity of 32 mm<sup>2</sup>/s [148 SUS].











Manual override option	

Emergency manual override	No designation
Manual override with rubber cover	G
Lockable manual override	С

Supply voltage	
Direct voltage 24\/	

Direct voltage 12V

Connector type	▼
EN 175301-803 without signal lamp	No designation
EN 175301-803 with signal lamp	L

EN 175301-803 without connector K

AMP Junior timer without connector M

Deutsch V

Overvoltage protection	
------------------------	--

No designation

12 DC

Without protection No designation
With protection T



No designation

Ε

No designation

ΥZ

M22	M22x1,5 ; M14x1,5)
3/8	G3/8 ; G1/4)
1/2	G1/2 ; G1/4)
SAE 8	3/4-16 UNF-2B; 9/16-18 UNF-2B

With protection

10/09/20