Characteristics

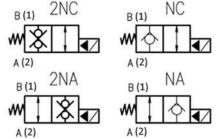
TYPE	MAX FLOW	WORKING PRESSURE	WEIGHT (VASL) (Without coil)	WEIGHT (VASC) (Without coil)	Locking torque	
VAS-**- 17	70 lt./min.	Max. 350 Bar	Kg. 1.5	Kg. 0.22	Nm 54-66	

Description

Two-way, solenoid operated, piloted poppet, cartridge valves, NA (normally open) and NC (normally closed) version, with single or double check.

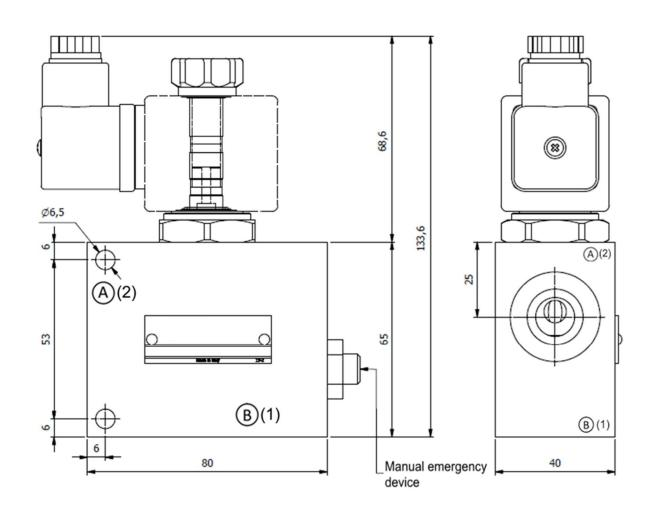
They can be supplied with in-line body or as a cartridge (Cavity 17E-2) to be used mounted on integrated manifolds.

Symbol



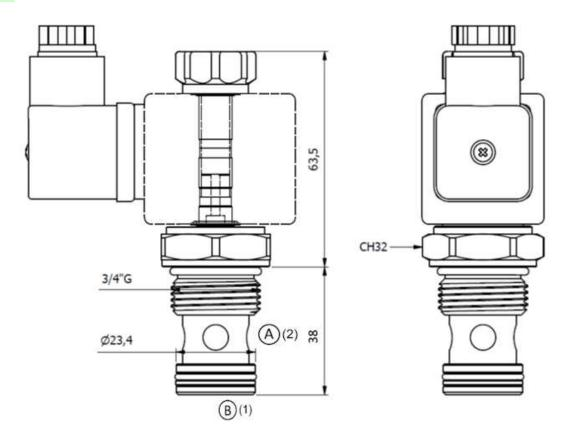
Dimensions

VASL

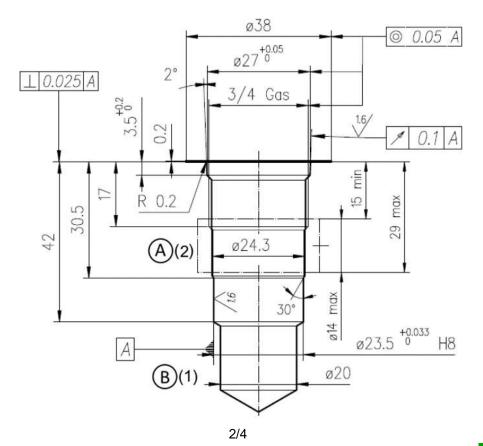


1/4 H03 06/23

VASC



Cavity 17E-2

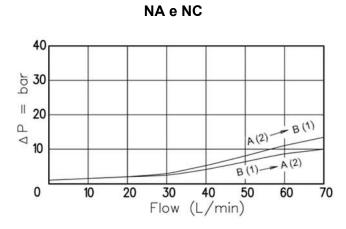


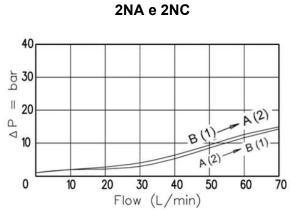
H03 06/23

Installation rules

- The valves VAS can be mounted in any direction
- Fluid to be used: hydraulic oil according to DIN 51524 with viscosity between 30 and 100 mm²/s (cSt) at 40°C
- Requested filtration degree: 25µ
- Hydraulic fluid temperature: from -20°C to +75°C

Diagramm





Testing conditions:

Fluid viscosity: VG46

• Fluid filtration : ISO 4406 15/13/11

Fluid temperature: 40° C

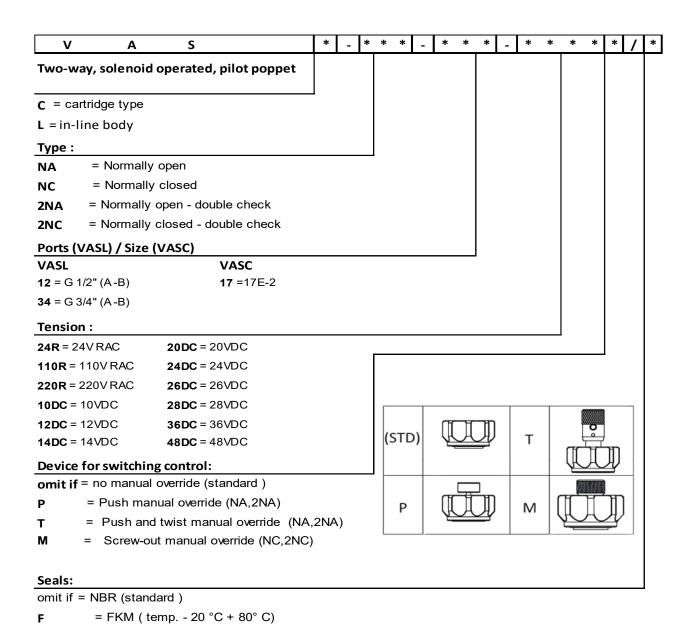
Coils:

Electric characteristics

Code	Tension (V)	Current (A)		Protection Class	Power supply	0 mahi a mt	tion	h
		De-energized coil	Energized coil	winding insulation	voltage variation	Ambient Temperature	Connection	Weight
CVAS24R	24V RAC	0,95	0,63	Class H	+10% -10% Vnom	- 20 +50 °C	DIN-43650 ISO - 4400	0,22 Кg
CVAS110R	110VRAC	0,19	0,14					
CVAS220R	220VRAC	0,09	0,07					
CVAS10DC	10VDC	1,98	1,28					
CVAS12DC	12VDC	1,66	1,06					
CVAS14DC	14VDC	1,48	0,96					
CVAS20DC	20VDC	0,99	0,65					
CVAS24DC	24VDC	0,88	0,53					
CVAS26DC	26VDC	0,77	0,52					
CVAS28DC	28VDC	0,71	0,5					
CVAS36DC	36VDC	0,56	0,36					
CVAS48DC	48VDC	0,45	0,28					

3/4 H03 06/23

Ordering code



Ordering example:

- VASC-NA-17-24DC
- VASL-NC-12-110R

4/4 H03 06/23